

Connected Device Solutions





System integration



The integration of digital communication into devices and equipment provides flexibility in creating innovative HVAC solutions that can be controlled, monitored, and or maintained from anywhere.

Building Management System (BMS) operators benefit from device data that is easily accessible for monitoring and system control. Facility managers gain valuable insights regarding equipment operation and performance. Access to all device data enables timely fault detection and aids in system diagnostics. Available data includes sensor values, control input, device position, min/max ranges, and other operational parameters.





Flexible control

Meeting the future needs of connected buildings, Belimo has developed intelligent controlled devices improving the installation, data transparency, and extensibility with no need for infrastructure changes. With digital connectivity, you can control, service, and optimize your building more efficiently. Belimo is empowering building operators in a connected world.



Additional Data

Each device has a digital address, so the BMS knows where the data is coming from and can send data back to that component to control its operation.



Efficient Installation

The integration of Modbus or BACnet actuators enables direct digital connection to the Building Management System. Actuators and sensors connected to a network segment eliminate traditional home-run wiring cost and installation time. "By using a bus connected actuator, we can wire up to twenty-four individual fermentation tanks to one centralized control panel. When a brewery wants to add on more fermentation vessels, the connection is easily made at the last actuator on the bus."

Robert Esposito, Chillertron

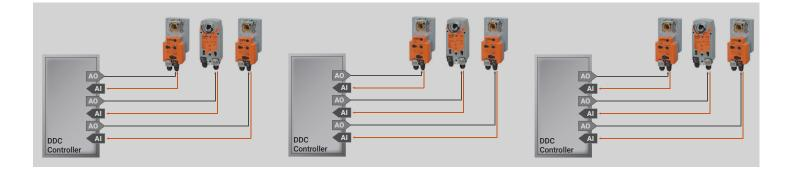


Future Proof Expandability

No longer do you need dedicated inputs and outputs. Add devices at any time without any costly infrastructure changes. There is always room for growth.

Maximizing communications

Stand Alone DDC Controls Connected to Analog Field Devices



```
VS. –
```

Networked BACnet or Modbus Field Devices



System integrators can take full advantage of Belimo field devices' flexible control with built-in BACnet or Modbus digital communication protocols. Actuators and sensors integrated directly to the Building Management System which allows the system integrator to utilize existing industry software to perform all required field device setups, monitoring, and control of connected devices. No additional hardware is required, thus eliminating errors and reducing commissioning time. Expensive home-run wiring associated with traditional DDC systems connected to analog field devices is avoided.

Bus control with sensor integration

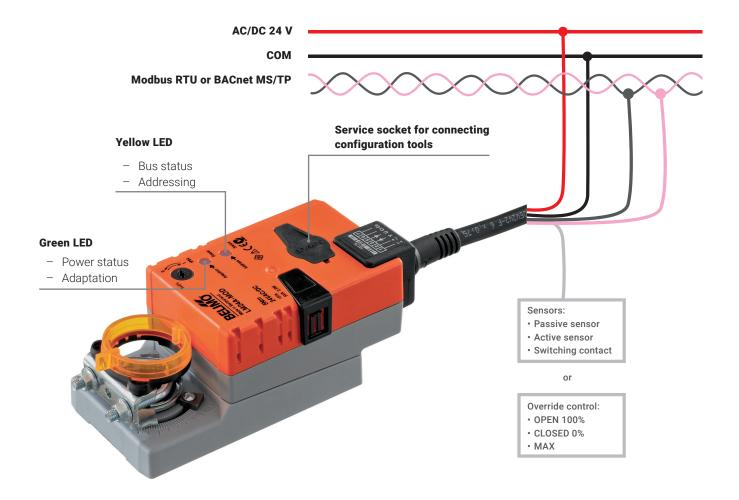
Improving efficient installation

Integrating sensor data directly to the actuator saves wiring cost, and reduces the complexity associated with home-run wiring for sensors. Digital communicating actuators feature up to two auxiliary inputs for connection to an active or passive signal, or dry contact. The signals are digitized in the actuator and transferred to the BMS over Modbus or BACnet. The actuator using local override control can be fully open or closed with a preset maximum value.

Facility managers or service technicians can take full advantage of networked field devices to troubleshoot or make parameter adjustments. Actuator performance data can be read by the system level controllers to make HVAC equipment more efficient.

FEATURES

- Provide advanced functionality to control, monitor, and optimizer the buildings' performance
- Advanced technology enables integration, automation, and optimization enhancing the building operation and performance
- Significant reductions in troubleshooting time, maintenance cost, and system complexity
- Improved control, fault detection, diagnostics, and save time during setup and maintenance



Solutions

Air Solutions


Torque	Communication	Sensor Inputs	Passive Sensor	Analog (Active) Sensor	Contact Closure	Configurable
45 in-lb [5 Nm]	Modbus TCP / BACnet IP / Belimo Cloud	2				
90 in-lb [10 Nm]	Modbus TCP/BACnet IP / Belimo Cloud	2			•	
180 in-lb [20 Nm]	Modbus TCP / BACnet IP / Belimo Cloud	2				
360 in-lb [40 Nm]	Modbus TCP / BACnet IP / Belimo Cloud	2				
45 in-lb [5 Nm]	Modbus RTU / BACnet MS/TP	1				
90 in-lb [10 Nm]	Modbus RTU / BACnet MS/TP	1				
180 in-lb [20 Nm]	Modbus RTU / BACnet MS/TP	1				
360 in-lb [40 Nm]	Modbus RTU / BACnet MS/TP	1			•	
1400 in-lb [160 Nm]	Modbus RTU / BACnet MS/TP	2				
90 in-lb [10 Nm]	Modbus RTU / BACnet MS/TP	1				
180 in-lb [20 Nm]	Modbus RTU / BACnet MS/TP	1				
1400 in-lb [160 Nm]	Modbus RTU / BACnet MS/TP	2			•	
34 lb [150 N]	Modbus RTU / BACnet MS/TP	1				-
180 in-lb [20 Nm]	Modbus RTU / BACnet MS/TP	1				
5						
					·	
45 in-lb [5 Nm]	Modbus RTU / BACnet MS/TP	1				
90 in-lb [10 Nm]	Modbus RTU / BACnet MS/TP	1				
34 lb [150 N]	Modbus RTU / BACnet MS/TP	1				
	45 in-lb [5 Nm] 90 in-lb [10 Nm] 180 in-lb [20 Nm] 360 in-lb [20 Nm] 45 in-lb [5 Nm] 90 in-lb [10 Nm] 180 in-lb [20 Nm] 180 in-lb [20 Nm] 1400 in-lb [160 Nm] 180 in-lb [20 Nm] 45 in-lb [5 Nm] 90 in-lb [5 Nm] 90 in-lb [5 Nm]	45 in-lb [5 Nm]Modbus TCP / BACnet IP / Belimo Cloud90 in-lb [10 Nm]Modbus TCP/BACnet IP / Belimo Cloud180 in-lb [20 Nm]Modbus TCP / BACnet IP / Belimo Cloud360 in-lb [40 Nm]Modbus TCP / BACnet IP / Belimo Cloud45 in-lb [5 Nm]Modbus RTU / BACnet MS/TP90 in-lb [10 Nm]Modbus RTU / BACnet MS/TP180 in-lb [20 Nm]Modbus RTU / BACnet MS/TP360 in-lb [40 Nm]Modbus RTU / BACnet MS/TP180 in-lb [20 Nm]Modbus RTU / BACnet MS/TP1400 in-lb [160 Nm]Modbus RTU / BACnet MS/TP1400 in-lb [10 Nm]Modbus RTU / BACnet MS/TP180 in-lb [20 Nm]Modbus RTU / BACnet MS/TP180 in-lb [10 Nm]Modbus RTU / BACnet MS/TP90 in-lb [10 Nm]Modbus RTU / BACnet MS/TP180 in-lb [20 Nm]Modbus RTU / BACnet MS/TP90 in-lb [10 Nm]Modbus RTU / BACnet MS/TP	45 in-lb [5 Nm]Modbus TCP / BACnet IP / Belimo Cloud290 in-lb [10 Nm]Modbus TCP/BACnet IP / Belimo Cloud2180 in-lb [20 Nm]Modbus TCP / BACnet IP / Belimo Cloud2360 in-lb [40 Nm]Modbus TCP / BACnet IP / Belimo Cloud245 in-lb [5 Nm]Modbus RTU / BACnet MS/TP190 in-lb [10 Nm]Modbus RTU / BACnet MS/TP1180 in-lb [20 Nm]Modbus RTU / BACnet MS/TP11400 in-lb [10 Nm]Modbus RTU / BACnet MS/TP11400 in-lb [10 Nm]Modbus RTU / BACnet MS/TP11400 in-lb [10 Nm]Modbus RTU / BACnet MS/TP1180 in-lb [20 Nm]Modbus RTU / BACnet MS/TP1190 in-lb [10 Nm]Modbus RTU / BACnet MS/TP1190 in-lb [10 Nm]Modbus RTU / BACnet MS/TP1190 in-lb [20 Nm]Modbus RTU / BACnet MS/TP1190 in-lb [10 Nm]Modbus RTU / BACnet MS/TP1	45 in-lb [5 Nm]Modbus TCP / BACnet IP / Belimo Cloud290 in-lb [10 Nm]Modbus TCP/BACnet IP / Belimo Cloud2180 in-lb [20 Nm]Modbus TCP / BACnet IP / Belimo Cloud2360 in-lb [40 Nm]Modbus TCP / BACnet IP / Belimo Cloud245 in-lb [5 Nm]Modbus RTU / BACnet MS/TP190 in-lb [10 Nm]Modbus RTU / BACnet MS/TP190 in-lb [10 Nm]Modbus RTU / BACnet MS/TP1180 in-lb [20 Nm]Modbus RTU / BACnet MS/TP190 in-lb [10 Nm]Modbus RTU / BACnet MS/TP11400 in-lb [10 Nm]Modbus RTU / BACnet MS/TP190 in-lb [10 Nm]Modbus RTU / BACnet MS/TP11400 in-lb [10 Nm]Modbus RTU / BACnet MS/TP190 in-lb [10 Nm]Modbus RTU / BACnet MS/TP1180 in-lb [20 Nm]Modbus RTU / BACnet MS/TP1180 in-lb [20 Nm]Modbus RTU / BACnet MS/TP1180 in-lb [20 Nm]Modbus RTU / BACnet MS/TP190 in-lb [10 Nm]Modbus RTU / BACnet MS/TP190 in-lb [20 Nm]Modbus RTU / BACnet MS/TP190 in-lb [20 Nm]Modbus RTU / BACnet MS/TP190 in-lb [10 Nm]Modbus RTU / BACnet MS/TP190 in-lb [5 Nm]Modbus RTU / BACnet MS/TP190 in-lb [10 Nm]Modbus RTU / BACnet MS/TP190 in-lb [10 Nm]Modbus RTU / BACnet MS/TP190 in-lb [10 Nm]Modbus RTU / BACnet MS/TP1	45 in-lb [5 Nm] Modbus TCP / BACnet IP / Belimo Cloud 2 • 90 in-lb [10 Nm] Modbus TCP / BACnet IP / Belimo Cloud 2 • 180 in-lb [20 Nm] Modbus TCP / BACnet IP / Belimo Cloud 2 • 360 in-lb [40 Nm] Modbus TCP / BACnet IP / Belimo Cloud 2 • 360 in-lb [40 Nm] Modbus TCP / BACnet IP / Belimo Cloud 2 • 45 in-lb [5 Nm] Modbus RTU / BACnet MS/TP 1 • 90 in-lb [10 Nm] Modbus RTU / BACnet MS/TP 1 • 180 in-lb [20 Nm] Modbus RTU / BACnet MS/TP 1 • 360 in-lb [40 Nm] Modbus RTU / BACnet MS/TP 1 • 1400 in-lb [10 Nm] Modbus RTU / BACnet MS/TP 1 • 1400 in-lb [10 Nm] Modbus RTU / BACnet MS/TP 1 • 180 in-lb [20 Nm] Modbus RTU / BACnet MS/TP 1 • 34 lb [150 N] Modbus RTU / BACnet MS/TP 1 • 180 in-lb [20 Nm] Modbus RTU / BACnet MS/TP 1 • 180 in-lb [20 Nm] Modbus RTU / BACnet MS/TP 1 • 90 in-lb [10 Nm] Modbus RTU / BACnet MS/TP<	45 in-lb [5 Nm] Modbus TCP / BACnet IP / Belimo Cloud 2 • • 90 in-lb [10 Nm] Modbus TCP / BACnet IP / Belimo Cloud 2 • • 180 in-lb [20 Nm] Modbus TCP / BACnet IP / Belimo Cloud 2 • • 360 in-lb [40 Nm] Modbus TCP / BACnet IP / Belimo Cloud 2 • • 45 in-lb [5 Nm] Modbus TCP / BACnet IP / Belimo Cloud 2 • • 90 in-lb [10 Nm] Modbus RTU / BACnet MS/TP 1 • • 90 in-lb [10 Nm] Modbus RTU / BACnet MS/TP 1 • • 180 in-lb [20 Nm] Modbus RTU / BACnet MS/TP 1 • • 360 in-lb [10 Nm] Modbus RTU / BACnet MS/TP 1 • • 1400 in-lb [160 Nm] Modbus RTU / BACnet MS/TP 1 • • 90 in-lb [10 Nm] Modbus RTU / BACnet MS/TP 1 • • 1400 in-lb [20 Nm] Modbus RTU / BACnet MS/TP 1 • • 1400 in-lb [20 Nm] Modbus RTU / BACnet MS/TP 1 • • 180 in-lb [20 Nm] Modbus RTU / BACnet MS/TP 1

Water Solutions

Model #	Size	CCV*	Butterfly	Presure Independent	Communication	Sensor Inputs	Passive Sensor	Analog (Active) Sensor	Contact Closure	Configurable
Non Fail-Safe										
+LRB24-IP	1/211/4"				Modbus TCP, BACnet IP / Belimo Cloud	2		•		
+ARB24-IP	1¼3"	•			Modbus TCP, BACnet IP /Belimo Cloud	2		•		
+LR24A-MOD	1/211/4"				Modbus RTU / BACnet MS/TP	1		•	•	
+NR24A-MOD	1¼3"	•			Modbus RTU / BACnet MS/TP	1		•		
+SR24A-MOD	1¼3"				Modbus RTU (22RT-A001)	1	-			
+GR24A-MOD-5	46"				Modbus RTU (22RT-A001)	1			•	
+PRBUP-MFT-T	16"				Modbus RTU, BACnet MS/TP	2	-	·		
Non Fail-Safe										
+PRXUP-MFT-T	112"				Modbus RTU, BACnet MS/TP	2				
Fail-Safe										
+AFRB24-IP	1¼3"				Modbus TCP, BACnet IP / Belimo Cloud	2	-			
+AKRB24-IP	1¼3"	•		Modbus TCP, BACnet IP / Belimo Cloud		2		•		
+PKRXUP-MFT-T	112"			Modbus RTU, BACnet MS/TP		2				•
Performance Devices										
Electronic Pressure Inde	pendend Val	ve (ePI\	V)							
6-way ePIV	¹ /2 ³ /4"	•		•	Modbus RTU, BACnet MS/TP	1				•
2-way ePIV	1⁄26"		·	•	Modbus RTU, BACnet MS/TP	1				•
Belimo Energy Valve										
2-way EV	1⁄26"	•		•	Modbus RTU, Modbus TCP/IP, BACnet MS/TP, BACnet IP	1		•		•

*Actuator options for ball valves vary by product family.

Note: Performance devices, ePIVs and Energy Valves have predefined sensor inputs that are application specific.



Sensors

Types	Multirange	Temperature	Humidity (Relative Humidity, Absolute Humidity, Enthalpy, Dew-Point)	CO ₂ (Self-Calibrating Dual Channel)	Differential Pressure	Display (LCD)	Auto-Zero	Communication
-------	------------	-------------	---	---	--------------------------	---------------	-----------	---------------

Duct/Air								
Temperature / Humidity / Air Quality								
22DTH-55M			-				Modbus RTU	
22DTH-56M			•				BACnet MS/TP	
22DTM-56		•	•			· ·	BACnet MS/TP	
Pressure								
22ADP-55Q							Modbus RTU	
22ADP-55QL						•	Modbus RTU	
22ADP-55QA							Modbus RTU	
22ADP-55QB							Modbus RTU	
22ADP-554							Modbus RTU	
22ADP-554L						•	Modbus RTU	
22ADP-556							Modbus RTU	
22ADP-556L							Modbus RTU	

Outdoor / Air

Humidity / Temperature			
22UTH-550X	•		Modbus RTU
22UTH-560X	•		BACnet MS/TP

*Factory setting – ranges are configurable on the sensor

Belimo Americas

USA, Latin America, and the Caribbean: www.belimo.us Canada: www.belimo.ca, Brazil: www.belimo.com.br Belimo Worldwide: www.belimo.com

